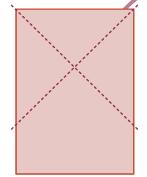
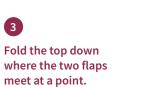
SUZANNE GLIDER

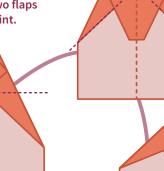
1

Fold the top edge of the page so it meets each side to create a cross at the centre.

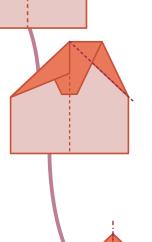


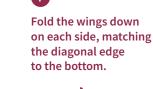






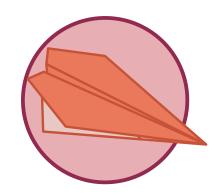








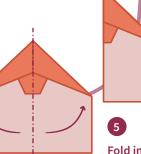






Fold the side edges so they meet the **opposite** crease.

The folded flaps should overlap.



Fold in half along the centre crease. The folds should be on the outside.



Follow along with our video!

SCIENCEWORKS